

GOLD THERMOSTATIC LED REMOTE CONTROLLED RECESSED CEILING GOLD MOUNT RAINFALL WATERFALL SHOWER SYSTEM WITH JETTED **BODY SPRAYS AND HANDHELD SHOWER SPECIFICATIONS**



Shower Head

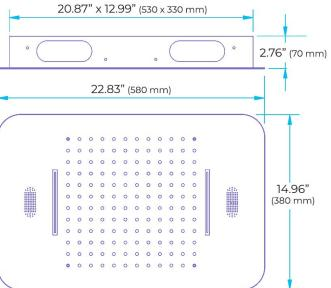
Shower Panel /Hose Material: 304 Stainless Steel Showerheads Install: Embedded Ceiling Mounted

Concealed Mixer Install: Wall-Mounted

LED Shower Head Functions: Rainfall, Waterfall

Water Pressure: 0.3 MPA Water Flow: 16L/min~28L/min Shower Accessories Material: Brass LED Light: Need to Connect Power

Shower Hose Length: 1.5M AC: 100-265V 50/60Hz Music: Need Bluetooth




Remote control colo 1:Turn ON/OFF 2:Color Touch Ring 5:Mode Switch 4/8:Dynamic Speed adjusting 3/6:Color Temperature adjusting 7/9:Dynamic Brightness adjusting

Product shown is only for installation display purpose 304 Stainless Steel



Water Pressure: 0.3-0.5MPA Shower Flow Rate: 16-28L/min

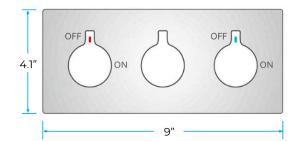


All dimensions and specifications are nominal and may vary. Use actual products for accuracy in critical situations.



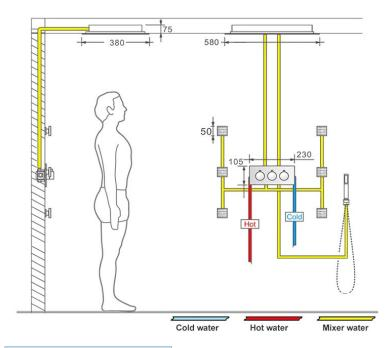
Fontana Showers®

Shower Mixer

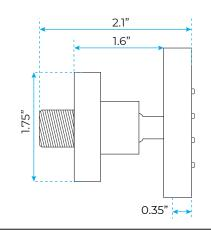


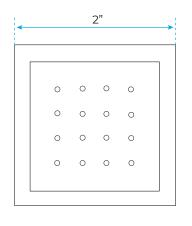


Shower Mixer Connections

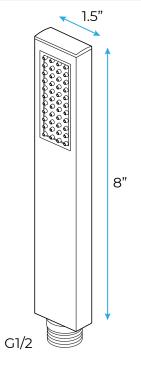


Body Jet





Hand Shower



Flow Rate: 2.0 GPM / 7.6 LPM

Thread Interface Size: G 1/2 Inch

Type: Fixed Rotatable Type

Installation Type: Wall Mounted

Material: Brass

Feature: Can rotate 360 degrees

Flow Rate: 1.5 GPM / 5.7 LPM (each Bodyspray)

